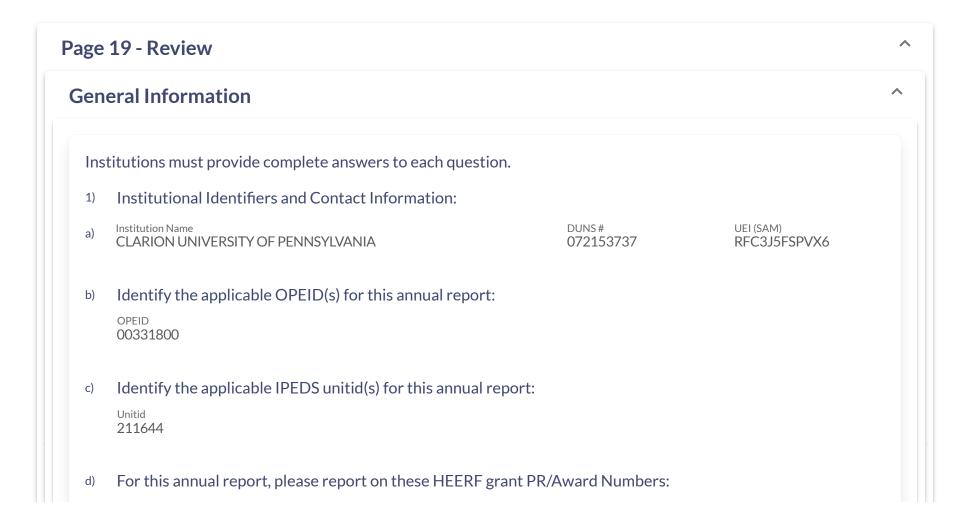


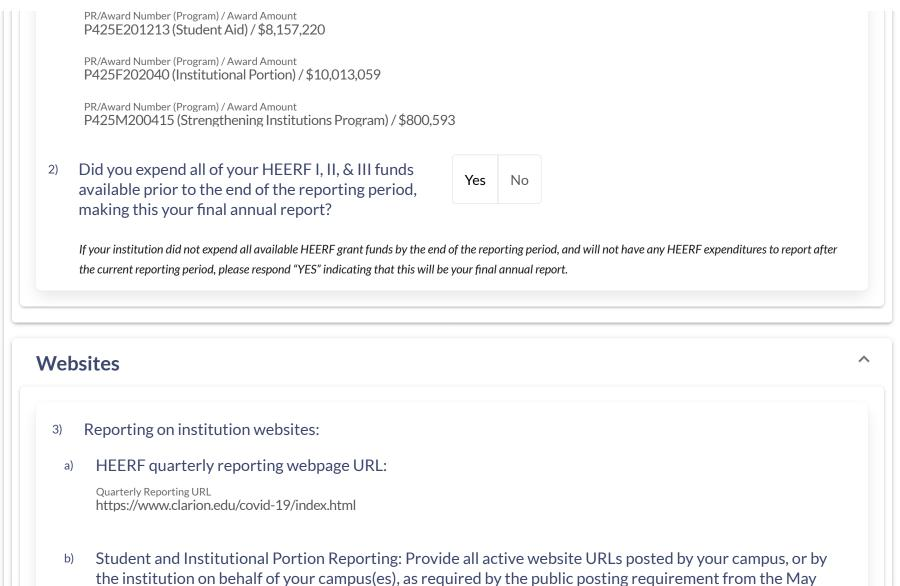
ESF / ESF Reporting / HEER - 072153737 - Year Three - Page 19 - Review

HEER

Recipient Reporting Data Collection - Year Three

Submitted: rgatesman@pennwest.edu - 3/23/2023, 4:53:26 PM



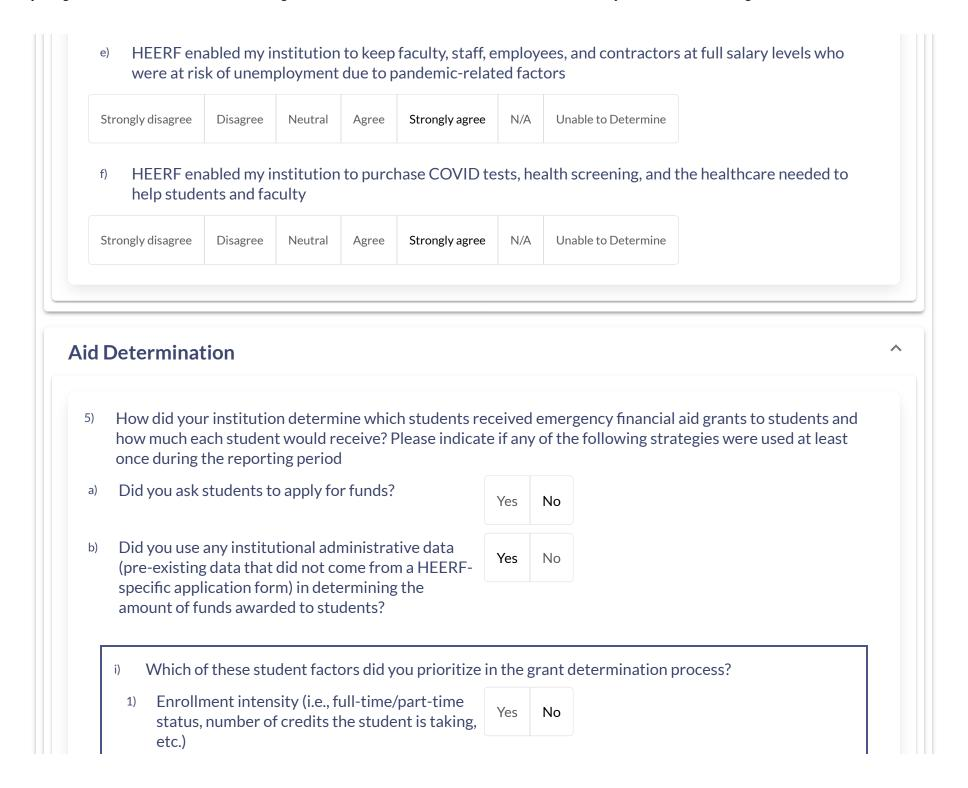


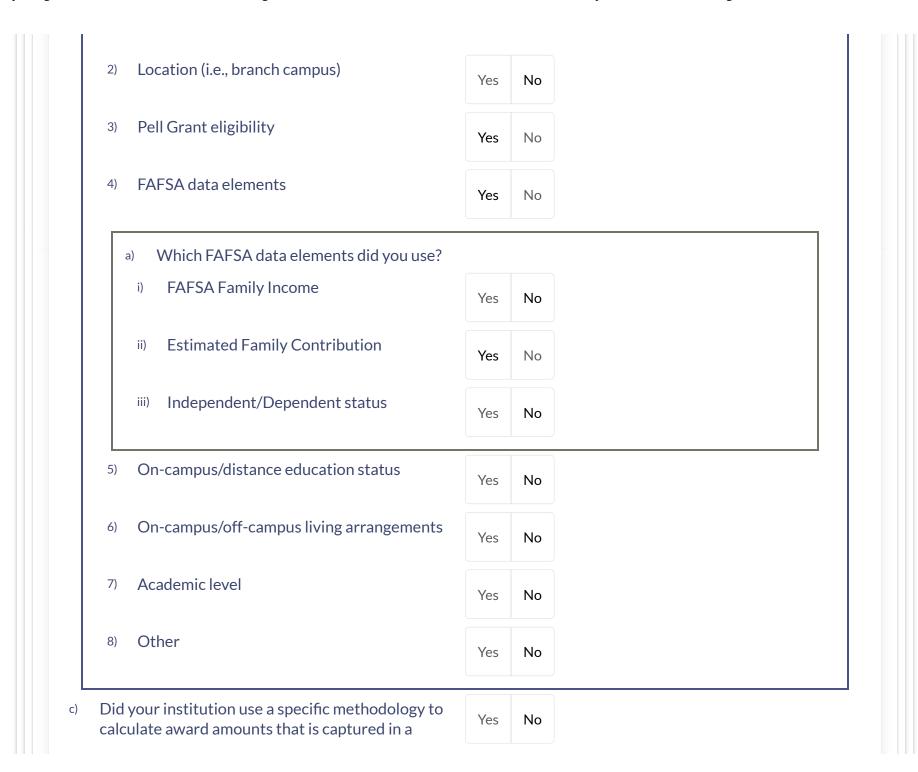
b) Student and Institutional Portion Reporting: Provide all active website URLs posted by your campus, or by the institution on behalf of your campus(es), as required by the public posting requirement from the May 13, 2021 notice in the Federal Register² for the student and institutional portion including any active URLs that provide archived information.³
Student and Institutional Portion URL https://www.clarion.edu/covid-19/index.html

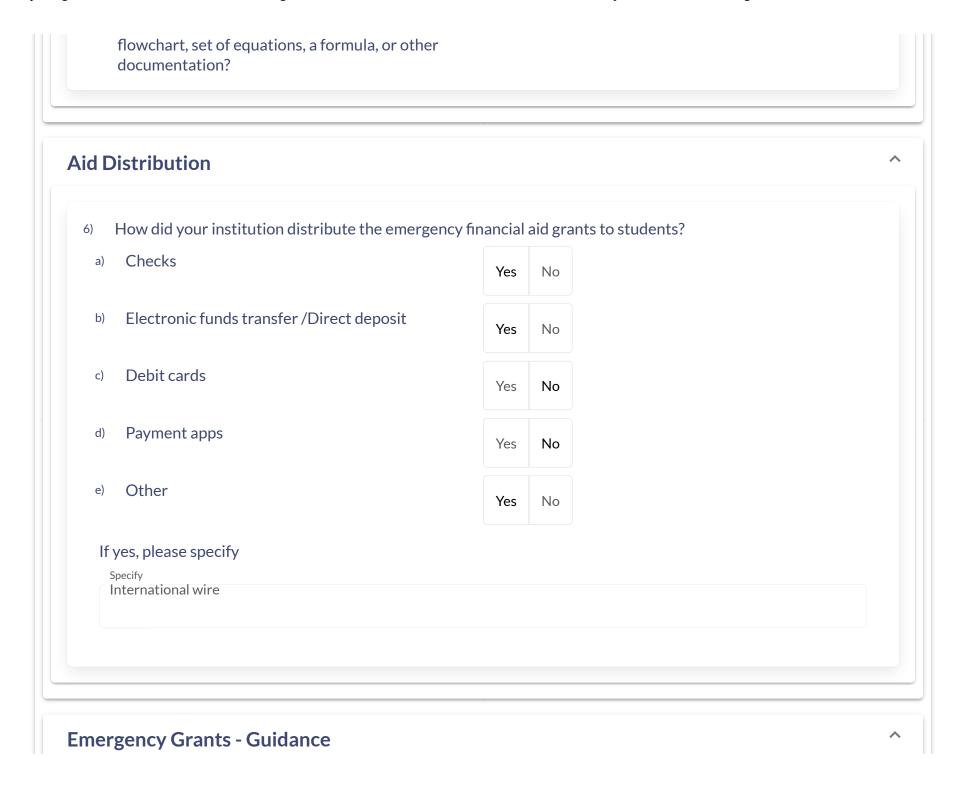
2 of 57 3/23/2023, 5:16 PM

³Include active landing/portal page(s) for quarterly reporting webpage(s). In addition, report any active quarterly reporting webpage(s) not referenced or

linked from landing or portal pages including those that were published prior to quarterly reporting guidance (https://www2.ed.gov/about/offices/list/ope /heerfquarterlyreport2022.pdf) **How Aid Helped** How has HEERF helped your institution and your students? HEERF enabled my institution to continue offering planned programs (i.e., programs of study listed in our course catalog) that were at risk of discontinuation due to pandemic-related factors Strongly disagree Strongly agree N/A Unable to Determine Disagree Neutral Agree HEERF enabled my institution to keep student net prices similar to pre-pandemic levels Strongly disagree Disagree Neutral Agree Strongly agree N/A Unable to Determine Net price refers to costs covered by students and their families and is calculated by adding tuition, fees, books, supplies, and living costs and subtracting grant and/or scholarship aid (e.g., Pell grants, school-based grants, merit scholarships) HEERF enabled my institution to keep students enrolled by providing them with electronic devices and Internet access N/A Strongly disagree Strongly agree Unable to Determine Disagree Neutral Agree HEERF enabled my institution to keep students enrolled who were at risk of dropping out due to pandemic-related factors by providing direct financial support to students N/A Strongly disagree Disagree Neutral Agree Strongly agree Unable to Determine







7) Did your institution provide any instructions, directions, or guidance to students (e.g., FAQs) about the emergency financial aid grants upon disbursement?

Yes No

Upload PDF/MS Word document instructions, directions, or guidance. Include screenshots of relevant websites

The grantee has uploaded 2 file(s) in response to this question.

| File Name | Size | Last Modified |
|---|----------|-----------------------|
| heerf i, ii, iii q2 report 06-30-2022 - proof of report website posting.pdf | 111.5 KB | 3/17/2023, 1:55:08 PM |
| heerf rpt_arp-heerf iii letter 3.pdf | 177.3 KB | 3/17/2023, 1:55:08 PM |

Emergency Grants - Counts, Student, and Institution Funds

What percentage of students received emergency grants and how much did students receive in emergency grants by fund type and student type?

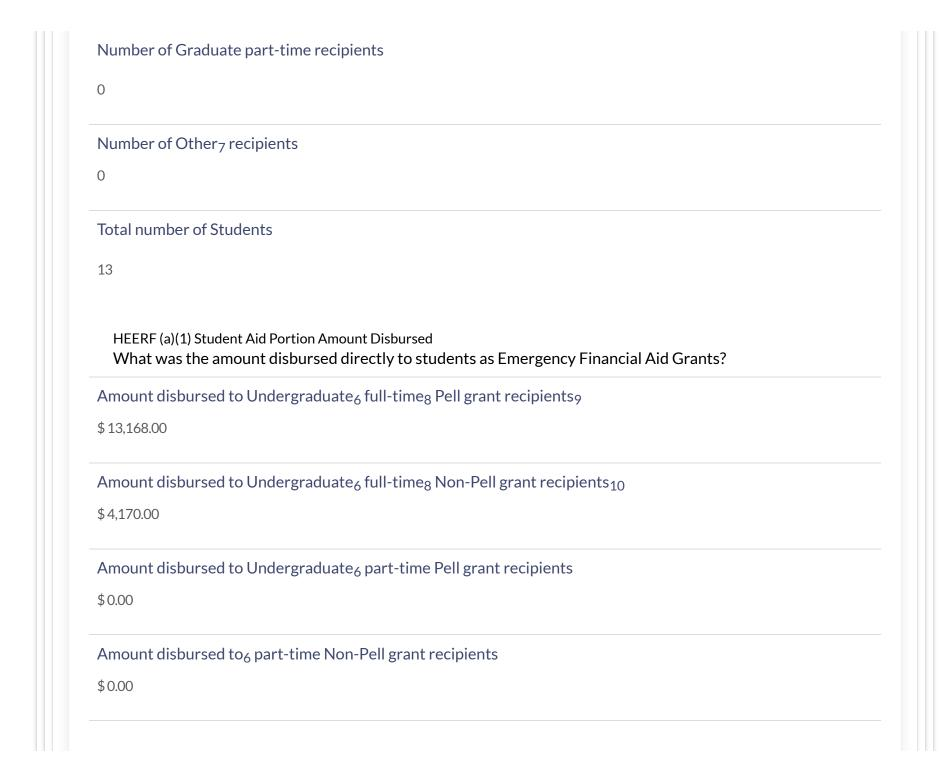
 $\textbf{Note:} \ Institutions \ must \ provide \ complete \ answers \ to \ each \ question.$

a) Complete the following table:

When IPEDS definitions apply (categories labeled with "(IPEDS categories)" in the form), use the same category for each student that is used to report to IPEDS. For the second and third annual HEERF reports (reporting on calendar years 2021 and 2022 in early 2022 and early 2023 respectively), if a student is not reported to IPEDS, for example because they are not enrolled for credit in courses that could lead to an award, then report that student under "Students not categorized in IPEDS." In the fourth, and fifth annual HEERF reports "Students not categorized in IPEDS" will no longer be an option in the form and institutions will need to track all of their students (regardless of if they would be included in IPEDS enrollment counts) and categorize them using the IPEDS classification methodology

| Number of Studer How many stud | ents were enrolled? (unduplicated count for the reporting period) |
|-----------------------------------|--|
| Number of Under | graduate ₆ full-time ₈ Pell grant recipients ₉ |
| 1,093 | |
| Number of Under | graduate ₆ full-time ₈ Non-Pell grant recipients ₁₀ |
| 1,535 | |
| Number of Under | graduate ₆ part-time Pell grant recipients |
| 199 | |
| Number of Under | graduate ₆ part-time Non-Pell grant recipients |
| 329 | |
| Number of Gradu | ate full-time recipients |
| 278 | |
| Number of Gradu | ate part-time recipients |
| | |

| Total numl | per of Students |
|------------|--|
| 4,316 | |
| | of HEERF Student Recipients – Emergency Grants to Students (unduplicated) any students received HEERF emergency financial aid grants? (unduplicated across all HEERF sections |
| Number of | f Undergraduate ₆ full-time ₈ Pell grant recipients ₉ |
| 9 | |
| Number of | f Undergraduate ₆ full-time ₈ Non-Pell grant recipients ₁₀ |
| 4 | |
| Number of | f Undergraduate ₆ part-time Pell grant recipients |
| 0 | |
| Number of | f Undergraduate ₆ part-time Non-Pell grant recipients |
| 0 | |
| Number of | f Graduate full-time recipients |
| O | |



| , | 0.00 |
|-----|---|
| A | mount disbursed to Graduate part-time recipients |
| \$ | 0.00 |
| A | mount disbursed to Other ₇ recipients |
| \$ | 0.00 |
| To | otal amount disbursed to Students |
| \$: | 17,338.00 |
| | HEERF (a)(1) Student Aid Portion Amount Disbursed What was the amount of Emergency Financial Aid Grants applied to satisfy student's outstanding account balance upon receiving affirmative written consent from students to do so? |
| | If funds were not used for this purpose, report \$0. Include only amounts that benefited students who directly received Emergency Financial Aid Grants. |
| Α | mount disbursed to Undergraduate ₆ full-time ₈ Pell grant recipients ₉ |
| \$ | 0.00 |
| A | mount disbursed to Undergraduate ₆ full-time ₈ Non-Pell grant recipients ₁₀ |
| | 0.00 |

| Am | ount disbursed to Undergraduate ₆ part-time Non-Pell grant recipients |
|--------|---|
| \$ 0.0 | 00 |
| Am | ount disbursed to Graduate full-time recipients |
| \$ 0.0 | 00 |
| Am | ount disbursed to Graduate part-time recipients |
| \$ 0.0 | 00 |
| Am | ount disbursed to Other ₇ recipients |
| \$ 0.0 | 00 |
| Tota | al amount disbursed to Students |
| \$0.0 | 00 |
| L | IEERF (a)(1) Institutional Portion Amount Disbursed |
| | Vhat was the amount disbursed directly to students as Emergency Financial Aid Grants? |
| Am | ount disbursed to Undergraduate ₆ full-time ₈ Pell grant recipients ₉ |
| \$ 0.0 | 00 |
| _ | ount disbursed to Undergraduate ₆ full-time ₈ Non-Pell grant recipients ₁₀ |

\$0.00 Amount disbursed to Undergraduate 6 part-time Pell grant recipients \$0.00 Amount disbursed to Undergraduate₆ part-time Non-Pell grant recipients \$0.00 Amount disbursed to Graduate full-time recipients \$0.00 Amount disbursed to Graduate part-time recipients \$0.00 Amount disbursed to Other7 recipients \$0.00 Total amount disbursed to Students \$0.00 HEERF (a)(1) Institutional Portion Amount Disbursed What was the amount of Emergency Financial Aid Grants applied to satisfy student's outstanding account balances upon receiving affirmative written consent from students to do so? If funds were not used for this purpose, report \$0. Include only amounts that benefited students who directly received Emergency Financial Aid Grants.

13 of 57 3/23/2023, 5:16 PM

If funds were used to discharge account balances as lost revenue using institutional funds without affirmative written consent, do not

| Amo | unt disbursed to Undergraduate ₆ full-time ₈ Pell grant recipients ₉ |
|---------|--|
| \$ 0.00 | |
| Amo | unt disbursed to Undergraduate ₆ full-time ₈ Non-Pell grant recipients ₁₀ |
| \$ 0.00 | |
| Amo | unt disbursed to Undergraduate ₆ part-time Pell grant recipients |
| \$ 0.00 | |
| Amo | unt disbursed to Undergraduate ₆ part-time Non-Pell grant recipients |
| \$ 0.00 | |
| Amo | unt disbursed to Graduate full-time recipients |
| \$ 0.00 | |
| Amo | unt disbursed to Graduate part-time recipients |
| \$ 0.00 | |
| Amo | unt disbursed to Other ₇ recipients |
| \$ 0.00 | |
| | amount disbursed to Students |

\$0.00

⁶For students in both undergraduate and graduate categories, classify as a graduate student.

Emergency Grants - (a)(2), (a)(3), and (a)(4) Funds

What percentage of students received emergency grants and how much did students receive in emergency grants by fund type and student type?

Note: Institutions must provide complete answers to each question.

a) Complete the following table:

When IPEDS definitions apply (categories labeled with "(IPEDS categories)" in the form), use the same category for each student that is used to report to IPEDS. For the second and third annual HEERF reports (reporting on calendar years 2021 and 2022 in early 2022 and early 2023 respectively), if a student is not reported to IPEDS, for example because they are not enrolled for credit in courses that could lead to an award, then report that student under "Students not categorized in IPEDS." In the fourth, and fifth annual HEERF reports "Students not categorized in IPEDS" will no longer be an option in the form and institutions will need to track all of their students (regardless of if they would be included in IPEDS enrollment counts) and categorize them using the IPEDS classification methodology

Emergency Financial Aid Grants Awarded to Students: Report only disbursements related to Emergency Financial Aid Grants including using those grants to satisfy outstanding accounts. Any disbursements unrelated to Emergency Financial Aid Grants should not be included in the reported expenditures

HEERF (a)(2) Amount Disbursed (HBCUs, TCCUs, MSIs, and SIP)

What was the amount disbursed directly to students as Emergency Financial Aid Grants? If funds were not used for this purpose, report \$0.

Amount disbursed to Undergraduate full-time Pell grant recipients

\$0.00

Amount disbursed to Undergraduate₆ full-time₈ Non-Pell grant recipients₁₀

\$0.00

Amount disbursed to Undergraduate 6 part-time Pell grant recipients \$0.00 Amount disbursed to Undergraduate₆ part-time Non-Pell grant recipients \$0.00 Amount disbursed to Graduate full-time recipients \$0.00 Amount disbursed to Graduate part-time recipients \$0.00 Amount disbursed to Other₇ recipients \$0.00 Total amount disbursed to Students \$0.00 HEERF (a)(2) Amount Disbursed (HBCUs, TCCUs, MSIs, and SIP) What was the amount of Emergency Financial Aid Grants applied to satisfy student's outstanding account balances upon receiving affirmative written consent from students to do so? If funds were not used for this purpose, report \$0. Include only amounts that benefited students who directly received Emergency Financial Aid Grants. If funds were used to discharge account balances as lost revenue using institutional funds without affirmative written consent, do not report

16 of 57 3/23/2023, 5:16 PM

here, report in 9b as unpaid student accounts receivable or other student account debts.

| Amount disbu | sed to Undergraduate ₆ full-time ₈ Non-Pell grant recipients ₁₀ | |
|----------------|--|--|
| \$0.00 | | |
| Amount disbu | sed to Undergraduate ₆ part-time Pell grant recipients | |
| \$0.00 | | |
| Amount disbu | sed to Undergraduate ₆ part-time Non-Pell grant recipients | |
| \$0.00 | | |
| Amount disbu | sed to Graduate full-time recipients | |
| \$0.00 | | |
| Amount disbu | sed to Graduate part-time recipients | |
| \$0.00 | | |
| Amount disbu | sed to Other ₇ recipients | |
| \$0.00 | | |
| Tatal amazonak | isbursed to Students | |

⁶For students in both undergraduate and graduate categories, classify as a graduate student.

⁷Students that are not considered undergraduate or graduate students, for example, non-credit students.

⁸For students who had multiple enrollment intensities, classify as full-time.

⁹Designate the student as a Pell grant recipient if the student was a Pell grant recipient at any time within the applicable reporting period.

¹⁰Includes non-FAFSA filers.

 13 Do NOT include funds from the Institutional Resilience and Expanded Postsecondary Opportunity (IREPO) funds as part of this annual performance report.

Emergency Grants - Min/Max, Calculated Totals, and Averages

What percentage of students received emergency grants and how much did students receive in emergency grants by fund type and student type?

Note: Institutions must provide complete answers to each question.

a) Complete the following table:

When IPEDS definitions apply (categories labeled with "(IPEDS categories)" in the form), use the same category for each student that is used to report to IPEDS. For the second and third annual HEERF reports (reporting on calendar years 2021 and 2022 in early 2022 and early 2023 respectively), if a student is not reported to IPEDS, for example because they are not enrolled for credit in courses that could lead to an award, then report that student under "Students not categorized in IPEDS." In the third, fourth, and fifth annual HEERF reports "Students not categorized in IPEDS" will no longer be an option in the form and institutions will need to track all of their students (regardless of if they would be included in IPEDS enrollment counts) and categorize them using the IPEDS classification methodology

Emergency Financial Aid Grants Awarded to Students: Report only disbursements related to Emergency Financial Aid Grants including using those grants to satisfy outstanding accounts. Any disbursements unrelated to Emergency Financial Aid Grants should not be included in the reported expenditures

Minimum and maximum award

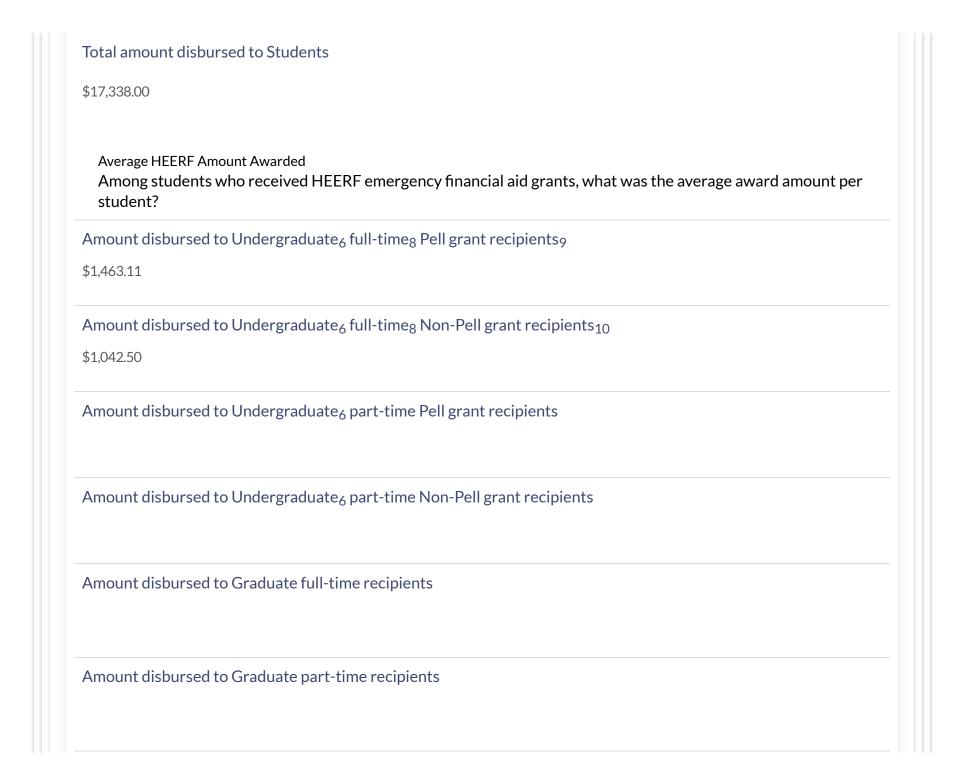
Minimum (non-zero amount) combined (combined across HEERF funds) amount awarded to any one student who received any HEERF funds.

Amount disbursed to Undergraduate full-time Pell grant recipients

| \$ | 435.00 |
|----------|--|
| _ | None of the condition of the condition of the condition Polls and the charge of the condition of the conditi |
| P | Amount disbursed to Undergraduate ₆ part-time Pell grant recipients |
| \$ | 50.00 |
| A | Amount disbursed to Undergraduate ₆ part-time Non-Pell grant recipients |
| \$ | 0.00 |
| _ | |
| P | Amount disbursed to Graduate full-time recipients |
| \$ | 0.00 |
| A | Amount disbursed to Graduate part-time recipients |
| \$ | 0.00 |
| _ | Amount disbursed to Other ₇ recipients |
| \$ | 0.00 |
| | Overall Minimum |
| \$ | 435.00 |
| | |

| Amount disk | ursed to Undergraduate ₆ full-time ₈ Pell grant recipients ₉ |
|-------------|--|
| \$ 1,535.00 | |
| Amount disl | ursed to Undergraduate ₆ full-time ₈ Non-Pell grant recipients ₁₀ |
| \$ 1,535.00 | |
| Amount disl | ursed to Undergraduate ₆ part-time Pell grant recipients |
| \$ 0.00 | |
| Amount disl | ursed to Undergraduate ₆ part-time Non-Pell grant recipients |
| \$0.00 | |
| Amount disl | ursed to Graduate full-time recipients |
| \$ 0.00 | |
| Amount disl | ursed to Graduate part-time recipients |
| \$0.00 | |
| Amount disl | ursed to Other ₇ recipients |
| \$0.00 | |
| Overall Max | |

| Amount disburs | ed to Undergraduate ₆ full-time ₈ Pell grant recipients ₉ | |
|------------------|---|--|
| \$13,168.00 | | |
| Amount disburs | ed to Undergraduate ₆ full-time ₈ Non-Pell grant recipients ₁₀ | |
| \$4,170.00 | | |
| Amount disburs | ed to Undergraduate ₆ part-time Pell grant recipients | |
| \$0.00 | | |
| Amount disburs | ed to Undergraduate ₆ part-time Non-Pell grant recipients | |
| \$0.00 | | |
| Amount disburs | ed to Graduate full-time recipients | |
| \$0.00 | | |
| Amount disburs | ed to Graduate part-time recipients | |
| \$0.00 | | |
| Anagonat diabona | ed to Other ₇ recipients | |



Amount disbursed to Other7 recipients

Total amount disbursed to Students

\$1,333.69

⁶For students in both undergraduate and graduate categories, classify as a graduate student.

⁷Students that are not considered undergraduate or graduate students, for example, non-credit students.

⁸For students who had multiple enrollment intensities, classify as full-time.

⁹Designate the student as a Pell grant recipient if the student was a Pell grant recipient at any time within the applicable reporting period.

¹⁰Includes non-FAFSA filers.

Emergency Grants - Title IV

What percentage of students received emergency grants and how much did students receive in emergency grants by fund type and student type?

Note: Institutions must provide complete answers to each question.

b) Among the students enrolled in your institution, how many were NOT Title IV eligible throughout their enrollment during the reporting period?

Enrolled Students Not Eligible 3,101

Based on the Department's Final Regulations issued on May 14, 2021 (86 FR 26608, available at https://www.federalregister.gov/d/2021-10190), students are not required to be eligible for Title IV student financial aid in order to receive HEERF emergency financial aid grants. Title IV eligibility for this question is based on the number of students for whom the institution has received an Institutional Student Information Record (ISIR) plus the number of students who completed any alternative form developed by the institution. In reporting these data, students should be classified as Title IV eligible if they were determined to be Title IV eligible at any point during the reporting period.

The percentage of students enrolled in your institution who were NOT Title IV eligible throughout their enrollment during the reporting period is

Percentage of Enrolled Students Not Eligible
71.85%

c) Among students who received emergency financial aid grants, how many were NOT Title IV eligible throughout their enrollment during the reporting period?

Students Not Eligible Who Received Grants

i) The percentage of students who received emergency financial aid grants who were not Title IV eligible throughout their enrollment during the reporting period is

Percentage of Students Not Eligible Who Received Grants
23.08%

Emergency Grants - Race/Ethnicity



 $\textbf{Note:}\ Institutions\ must\ provide\ complete\ answers\ to\ each\ question.$

d) What number of students were enrolled, what number received emergency grants, and how much grant aid did the students receive by IPEDS race/ethnicity categories?

American Indian or Alaska Native

Enrolled student count (unduplicated)

3

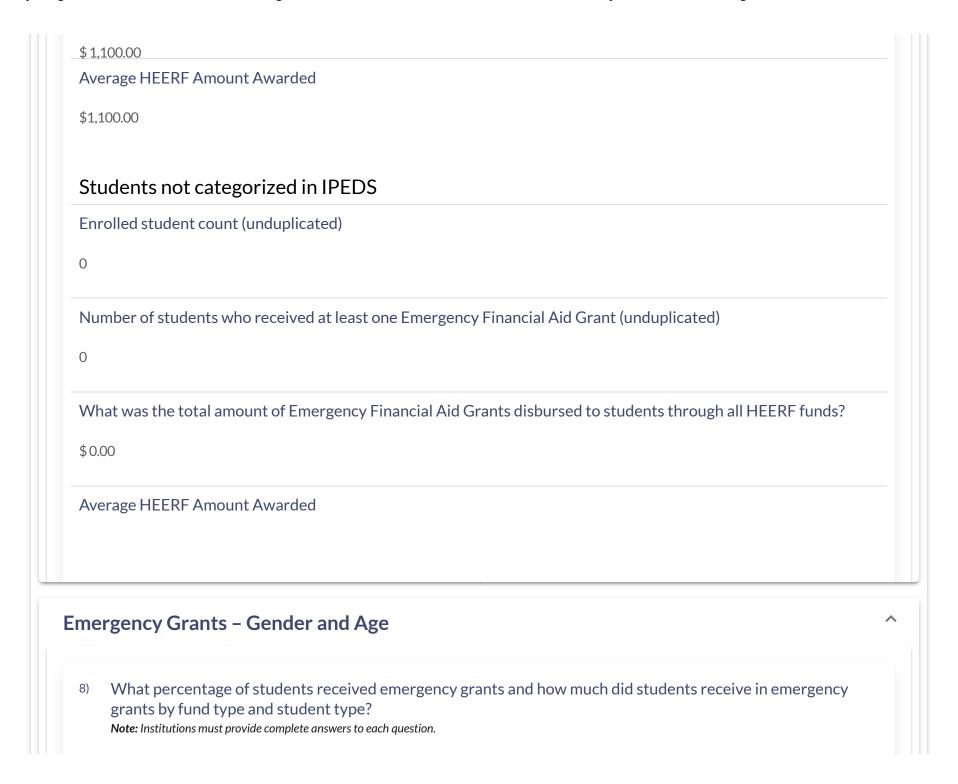
| v v i i at vva | s the total amount of Emergency Financial Aid Grants disbursed to students through all HEERF funds? |
|----------------|---|
| \$ 0.00 | |
| Average | HEERF Amount Awarded |
| | |
| Asian | |
| Enrolled | student count (unduplicated) |
| 69 | |
| Number | of students who received at least one Emergency Financial Aid Grant (unduplicated) |
| 0 | |
| What wa | s the total amount of Emergency Financial Aid Grants disbursed to students through all HEERF funds? |
| | |

| En | rolled student count (unduplicated) |
|------|---|
| 28 | |
| Nu | ımber of students who received at least one Emergency Financial Aid Grant (unduplicated) |
| 4 | |
| Wl | hat was the total amount of Emergency Financial Aid Grants disbursed to students through all HEERF funds? |
| \$5 | ,493.00 |
| Αv | erage HEERF Amount Awarded |
| \$1, | 373.25 |
| Hi | spanic/Latino |
| En | rolled student count (unduplicated) |
| 144 | 1 |
| Nu | ımber of students who received at least one Emergency Financial Aid Grant (unduplicated) |
| 0 | |

| Average | HEERF Amount Awarded |
|---------------|---|
| | |
| | |
| | |
| Nlativa | Hawaiian or Other Pacific Islander |
| ivative | Hawaiian or Other Pacific Islander |
| Enrolled | student count (unduplicated) |
| 0 | |
| O | |
| Numbor | of students who received at least one Emergency Financial Aid Grant (unduplicated) |
| Nullibel | of students who received at least one Line gency i mancial Ald Grant (unduplicated) |
| 0 | |
| | |
| What wa | s the total amount of Emergency Financial Aid Grants disbursed to students through all HEERF funds? |
| \$ 0.00 | |
| φ 0.00 | |
| Δνετασε | HEERF Amount Awarded |
| Avcrage | TILENT AMOUNT AWARDED |
| | |
| | |
| White | |
| vviiite | |
| Enrolled | student count (unduplicated) |
| 3,528 | |
| 0,520 | |

Number of students who received at least one Emergency Financial Aid Grant (unduplicated) 6 What was the total amount of Emergency Financial Aid Grants disbursed to students through all HEERF funds? \$8,110.00 Average HEERF Amount Awarded \$1,351.67 Two or more races Enrolled student count (unduplicated) 76 Number of students who received at least one Emergency Financial Aid Grant (unduplicated) 1 What was the total amount of Emergency Financial Aid Grants disbursed to students through all HEERF funds? \$1,100.00 Average HEERF Amount Awarded \$1,100.00

| Enro | olled student count (unduplicated) |
|--------|--|
| 185 | |
| Nun | nber of students who received at least one Emergency Financial Aid Grant (unduplicated) |
| 1 | |
| Wha | at was the total amount of Emergency Financial Aid Grants disbursed to students through all HEERF funds? |
| \$ 1,5 | 35.00 |
| Ave | rage HEERF Amount Awarded |
| \$1,5 | 35.00 |
| No | nresident alien |
| Enro | olled student count (unduplicated) |
| 26 | |
| Nun | nber of students who received at least one Emergency Financial Aid Grant (unduplicated) |
| 1 | |
| | at was the total amount of Emergency Financial Aid Grants disbursed to students through all HEERF funds? |



| e) What number of students were enrolled, what number received emergency grants, and how much grant aid the students receive by IPEDS gender categories? | did | | | |
|--|-----|--|--|--|
| Men | | | | |
| Enrolled student count (unduplicated) | | | | |
| 1,219 | | | | |
| Number of students who received at least one Emergency Financial Aid Grant (unduplicated) | | | | |
| 6 | | | | |
| What was the total amount of grants disbursed to students through all HEERF funds? | | | | |
| \$8,340.00 | | | | |
| Average HEERF Amount Awarded | | | | |
| \$1,390.00 | | | | |
| Women | | | | |
| Enrolled student count (unduplicated) | | | | |
| 3,097 | | | | |
| Number of students who received at least one Emergency Financial Aid Grant (unduplicated) | | | | |
| 7 | | | | |

| V V I I | at was the total amount of grants disbursed to students through all HEERF funds? |
|---------|--|
| \$ 8,9 | 998.00 |
| Ave | erage HEERF Amount Awarded |
| \$1,2 | 285.43 |
| Stı | udents not categorized in IPEDS |
| Enr | olled student count (unduplicated) |
| 0 | |
| Nui | mber of students who received at least one Emergency Financial Aid Grant (unduplicated) |
| 0 | |
| Wh | at was the total amount of grants disbursed to students through all HEERF funds? |
| \$ 0.0 | 00 |
| Ave | erage HEERF Amount Awarded |
| | |
| f) | What number of students were enrolled, what number received emergency grants and how much grant aid die |
| 1) | the students receive by IPEDS age categories? |
| | Institutions should follow IPEDS Fall enrollment guidelines (https://nces.ed.gov/ipeds/use-the-data/survey-components/8/fall-enrollment) for when to captu |

the institution's official fall reporting date or October 15. Institutions operating on a calendar that differs by program or that enrolls students on a continuous basis (referred to as program reporters) report Fall enrollment as students enrolled any time during the period August 1 and October 31.

Ages 25 and older

Enrolled student count (unduplicated)

1,383

Number of students who received at least one Emergency Financial Aid Grant (unduplicated)

1

What was the total amount of grants disbursed to students through all HEERF funds?

\$ 1,535.00

Average HEERF Amount Awarded

\$1,535.00

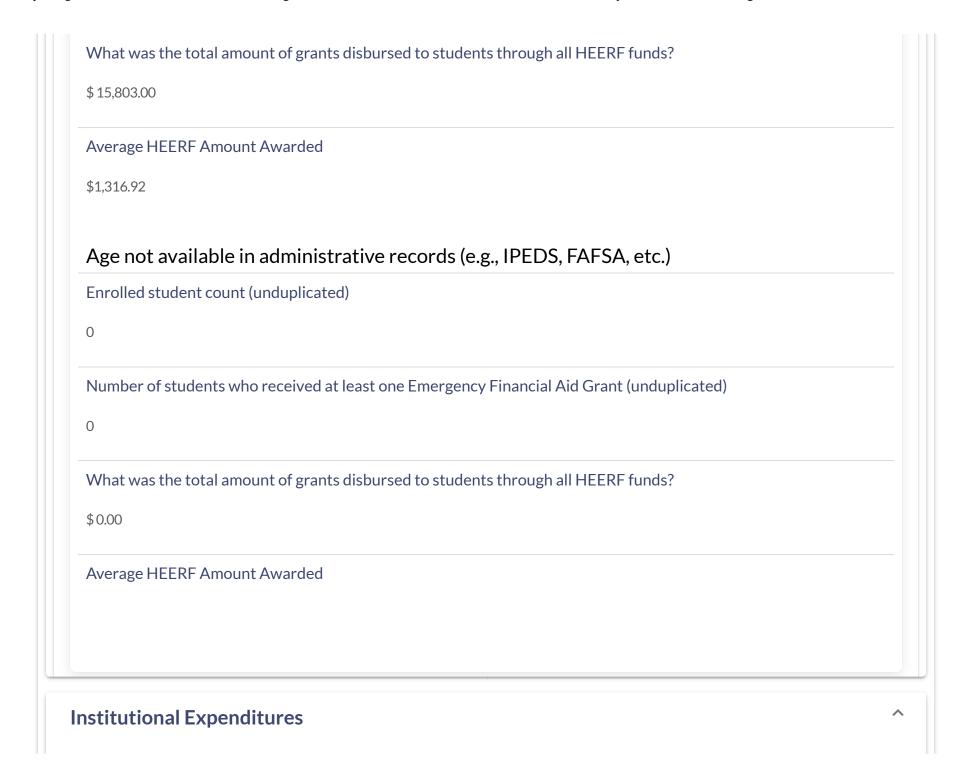
Ages 24 and younger

Enrolled student count (unduplicated)

2,933

Number of students who received at least one Emergency Financial Aid Grant (unduplicated)

12



| Provide the total amount of HEERF funds expended during the reporting period on each of the following categories: | | | | | |
|---|--|--|--|--|--|
| Providing additional Emergency Financial Aid Grants to students. | | | | | |
| Amount in (a)(1) institutional dollars $\$0.00$ | Amount in (a)(2) dollars, if applicable \$0.00 | Amount in (a)(3) dollars, if applicable \$0.00 | | | |
| Explanatory Notes | | | | | |
| None | | | | | |
| | | | | | |
| | | | | | |
| Using Emergency Financial A as debt forgiveness, room, bo | | ding account balances for costs such | | | |
| · · · · · · · · · · · · · · · · · · · | | Amount in (a)(3) dollars, if applicable \$0.00 | | | |
| as debt forgiveness, room, bo Amount in (a)(1) institutional dollars | pard, tuition, or fees. Amount in (a)(2) dollars, if applicable | Amount in (a)(3) dollars, if applicable | | | |
| as debt forgiveness, room, bo Amount in (a)(1) institutional dollars \$0.00 | pard, tuition, or fees. Amount in (a)(2) dollars, if applicable | Amount in (a)(3) dollars, if applicable | | | |
| as debt forgiveness, room, bo Amount in (a)(1) institutional dollars \$0.00 Explanatory Notes | pard, tuition, or fees. Amount in (a)(2) dollars, if applicable | Amount in (a)(3) dollars, if applicable | | | |
| as debt forgiveness, room, bo Amount in (a)(1) institutional dollars \$0.00 Explanatory Notes None | pard, tuition, or fees. Amount in (a)(2) dollars, if applicable | Amount in (a)(3) dollars, if applicable \$0.00 | | | |
| as debt forgiveness, room, bo Amount in (a)(1) institutional dollars \$0.00 Explanatory Notes None | Amount in (a)(2) dollars, if applicable \$0.00 | Amount in (a)(3) dollars, if applicable \$0.00 | | | |

| Amount in (a)(1) institutional dollars \$ 0.00 | Amount in (a)(2) dollars, if applicable \$0.00 | Amount in (a)(3) dollars, if applicable $$0.00$ |
|--|--|---|
| Explanatory Notes None | | |
| Providing or subsidizing the co | osts of high-speed internet to stude | ents or faculty to transition to an |
| Amount in (a)(1) institutional dollars \$ 0.00 | Amount in (a)(2) dollars, if applicable \$0.00 | Amount in (a)(3) dollars, if applicable $$0.00$ |
| Explanatory Notes None | | |
| student per room; subsidizing campus housing for students w | housing costs to reduce housing de | or decisions to limit housing to one ensity; paying for hotels or other off vel expenses for students who need sterruptions. |
| | Amount in (a)(2) dollars, if applicable | Amount in (a)(3) dollars, if applicable \$ 0.00 |
| Amount in (a)(1) institutional dollars \$ 0.00 | \$0.00 | + 333 |

| Amount in (a)(1) institutional dollars $\$ 0.00$ | Amount in (a)(2) dollars, if applicable $$0.00$ | Amount in (a)(3) dollars, if applicable $$0.00$ |
|--|---|---|
| Explanatory Notes None | | |
| | | |
| | ditional class sections to enable so ncreasing campus hours of operatio | |
| Amount in (a)(1) institutional dollars $\$ 0.00$ | Amount in (a)(2) dollars, if applicable $$0.00$ | Amount in (a)(3) dollars, if applicable $\$0.00$ |
| Explanatory Notes None | | |
| | dDealDeal Deale | |
| | 22 (P.L. 117-103), signed into law by President Bio | den on March 15, 2022, expanded the allowable uses |
| | r the HEERF (a)(2) programs (ALN 84.425J; T84.4 av expend them on the acquisition of real property | 425K; 84.425L; 84.425M). Specifically, IHEs that grenovations, or construction related to preventing, |
| · · · · · · | | truction, or real property projects supported by HEERI |
| (a)(2) grant funds, grantees must receive a | pproval for the project from the Department. | |
| Include in explanatory notes, title(s) of co | nstruction, renovation, and real property projects. | |
| Amount in (a)(2) dollars, if applicable | | |

Purchasing, leasing, or renting additional instructional equipment and supplies (such as laboratory equipment or computers) to reduce the number of students sharing equipment or supplies during a single class period and to provide time for disinfection between uses.

Amount in (a)(1) institutional dollars \$0.00

\$0.00

Amount in (a)(2) dollars, if applicable \$0.00

Amount in (a)(3) dollars, if applicable \$0.00

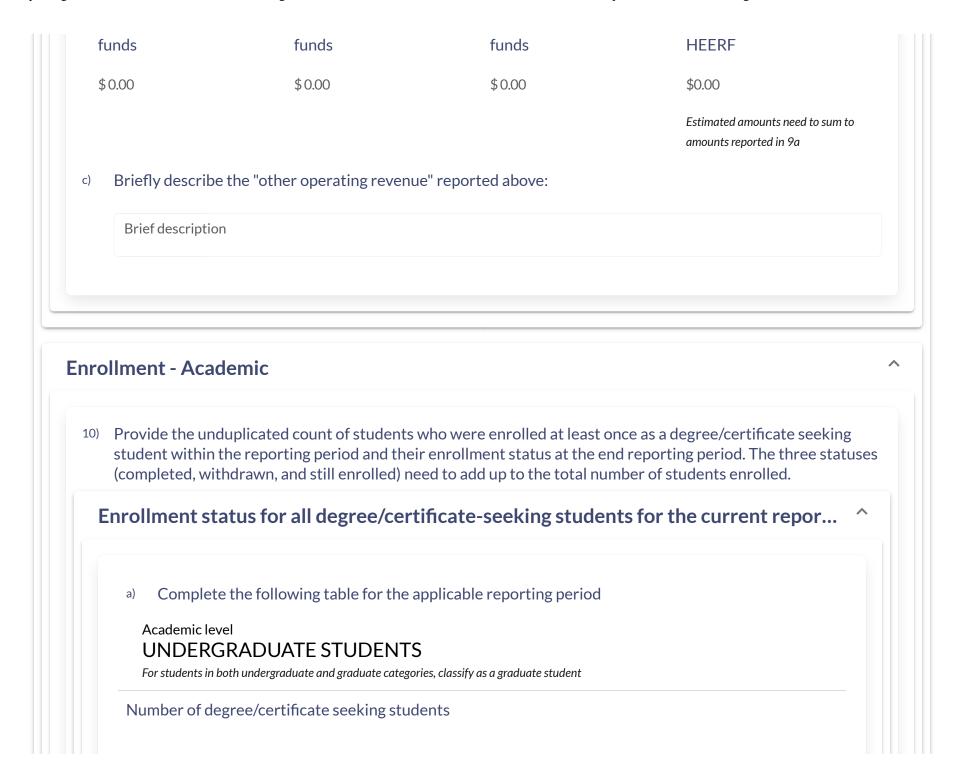
| ESF - ESF Reporting - | · HEER | - 072153737 - | Year Three - | Page 19 - | Review |
|-----------------------|--------|---------------|--------------|-----------|--------|
| | | | | | |

| None Notes | | |
|---|---|---|
| | aining in online instruction; or pay to their regular job responsibilities | ring additional funds to staff who are |
| Amount in (a)(1) institutional dollars \$ 0.00 | Amount in (a)(2) dollars, if applicable $$0.00$ | Amount in (a)(3) dollars, if applicable $$0.00$ |
| Explanatory Notes None | | |
| | additional equipment or software or extending open networks to pa | |
| Amount in (a)(1) institutional dollars \$ 0.00 | Amount in (a)(2) dollars, if applicable $$0.00$ | Amount in (a)(3) dollars, if applicable $$0.00$ |
| Explanatory Notes None | | |
| oublic health guidelines. | practices to monitor and suppressities here. To the extent that campus safety and c | s coronavirus in accordance with operations were not evidence-based, describe those |
| Amount in (a)(1) institutional dollars \$ 0.00 | Amount in (a)(2) dollars, if applicable $$0.00$ | Amount in (a)(3) dollars, if applicable \$0.00 |

| Explanatory Notes None | | |
|---|---|---|
| adjustment due to the recent | * * | opportunity to receive a financial aid r or independent student, or other on Act of 1965. |
| Amount in (a)(1) institutional dollars $$0.00$ | Amount in (a)(2) dollars, if applicable $$0.00$ | Amount in (a)(3) dollars, if applicable \$ 0.00 |
| Explanatory Notes None | | |
| Replacing lost revenue from a Please see the Department's HEERF Lost I an estimate of lost revenue. | | ation regarding what may be appropriately included in |
| Amount in (a)(1) institutional dollars $\$ 0.00$ | Amount in (a)(2) dollars, if applicable \$ 0.00 | Amount in (a)(3) dollars, if applicable $\$ 0.00$ |
| Explanatory Notes None | | |
| Other Uses of (a)(1) Institution | onal Portion funds. | |
| Amount in (a)(1) institutional dollars \$0.00 | | |

| None | s | | | |
|---|---|--|------------------------------------|----------------------|
| Other uses o | f (a)(2) or (a)(3) funds, if a _l | oplicable. | | |
| | Amou \$ 0.0 | unt in (a)(2) dollars, if applicable | Amount in (a)(3) dollar \$ 0.00 | rs, if applicable |
| Explanatory Note None | s | | | |
| A 11 42 | utional Expenditures for (| each Program | | |
| Amount in (a)(1) inst \$0.00 | | unt in (a)(2) dollars, if applicable 00 | Amount in (a)(3) dollar \$0.00 | rs, if applicable |
| Amount in (a)(1) inst | titutional dollars Amou \$0.0 | unt in (a)(2) dollars, if applicable 00 | | rs, if applicable |
| Amount in (a)(1) inst \$0.00 Table 41 and 12 | nuch of the lost revenue re | eported above came fro | \$0.00 om revenue lost from e | ach of the following |

| insti char | ated Amount | charges Estimated Amount \$ 0.00 | |
|--|--|--|--|
| Summer terms and camps Estimated Amount \$ 0.00 | Auxiliary services sources Estimated Amount \$ 0.00 | Cancelled ancillary events Estimated Amount \$ 0.00 | Disruption of food service Estimated Amount \$ 0.00 |
| Dormitory services Estimated Amount \$ 0.00 | Childcare services Estimated Amount \$ 0.00 | Use of facilities or venues, including external events such as weddings, receptions, or conferences (other than facilities associated with sectarian instruction or religious worship) Estimated Amount \$ 0.00 | Bookstore revenue Estimated Amount \$ 0.00 |
| Parking revenue Estimated Amount \$ 0.00 | Lease revenue Estimated Amount \$ 0.00 | Royalties Estimated Amount \$ 0.00 | Other operating revenue Estimated Amount \$ 0.00 |
| Total (a)(1) lost revenue | Total (a)(2) lost revenue | Total (a)(3) lost revenue | TOTAL LOST REVENUE |



Degree/Cert Seeking Students 3,245

Number of degree/cert. seeking students who completed a program at your institution

Students Completed 690

Number of degree/cert. seeking students who did not complete but were still enrolled at your institution

Students Did Not Complete 2,039

Number of degree/cert. seeking students who did not complete and withdrew from your institution

Students Withdrew 516

Academic level

GRADUATE STUDENTS

For students in both undergraduate and graduate categories, classify as a graduate student

Number of degree/certificate seeking students

Degree/Cert Seeking Students 854

Number of degree/cert. seeking students who completed a program at your institution

Students Completed 305

Number of degree/cert. seeking students who did not complete but were still enrolled at your institution

Students Did Not Complete

Number of degree/cert. seeking students who did not complete and withdrew from your institution

Students Withdrew 127

Pell grant status (undergraduates only)

PELL GRANT RECIPIENTS

Designate the student as a Pell grant recipient if the student was a Pell grant recipient at any time within the applicable reporting period

Number of degree/certificate seeking students

Degree/Cert Seeking Students 1,265

Number of degree/cert. seeking students who completed a program at your institution

Students Completed 250

Number of degree/cert. seeking students who did not complete but were still enrolled at your institution

Students Did Not Complete 812

Number of degree/cert. seeking students who did not complete and withdrew from your institution

Students Withdrew 203

Pell grant status (undergraduates only)

NON-PELL GRANT RECIPIENTS

Designate the student as a Pell grant recipient if the student was a Pell grant recipient at any time within the applicable reporting period

Number of degree/certificate seeking students

Degree/Cert Seeking Students 1,980

Number of degree/cert. seeking students who completed a program at your institution

Students Completed 440

Number of degree/cert. seeking students who did not complete but were still enrolled at your institution

Students Did Not Complete 1.227

Number of degree/cert. seeking students who did not complete and withdrew from your institution

Students Withdrew 313

Enrollment intensity

PART-TIME

For students who had multiple enrollment intensities, classify as full-time

Number of degree/certificate seeking students

Degree/Cert Seeking Students 1.193

Number of degree/certificate seeking students who completed a program at your institution

Students Completed 419

Number of degree/certificate seeking students who did not complete but were still enrolled at your

institution (i.e., last enrollment record at the end of the reporting period is not a withdraw record)

Students Did Not Complete 507

Number of degree/certificate seeking students who did not complete and withdrew from your institution (i.e., no completion record and the last enrollment record at the end of the reporting period is a withdraw record)

Students Withdrew 267

Enrollment intensity

FULL-TIME

For students who had multiple enrollment intensities, classify as full-time

Number of degree/certificate seeking students

Degree/Cert Seeking Students 2,906

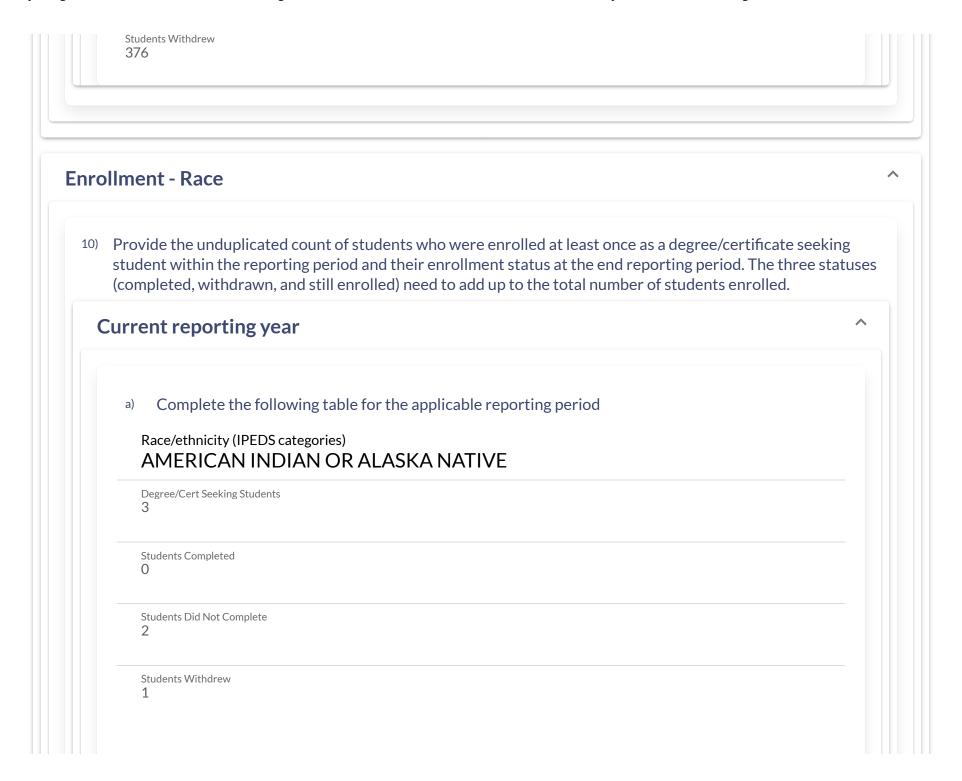
Number of degree/certificate seeking students who completed a program at your institution

Students Completed 576

Number of degree/certificate seeking students who did not complete but were still enrolled at your institution (i.e., last enrollment record at the end of the reporting period is not a withdraw record)

Students Did Not Complete 1.954

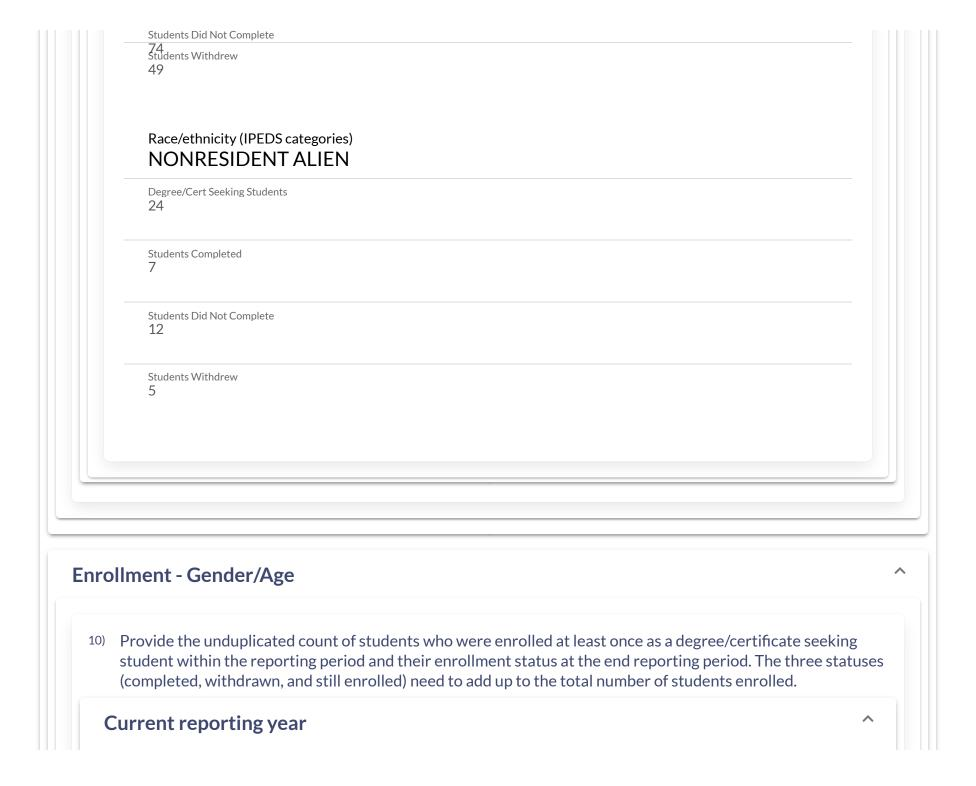
Number of degree/certificate seeking students who did not complete and withdrew from your institution (i.e., no completion record and the last enrollment record at the end of the reporting period is a withdraw record)



| ASIAN | | | |
|--|---------------|--|--|
| Degree/Cert Seeking Students 68 | | | |
| Students Completed 19 | | | |
| Students Did Not Complete 39 | | | |
| Students Withdrew 10 | | | |
| Race/ethnicity (IPEDS | categories) | | |
| | ICAN AMERICAN | | |
| BLACK OR AFR Degree/Cert Seeking Students | ICAN AMERICAN | | |
| Degree/Cert Seeking Students 283 Students Completed | ICAN AMERICAN | | |
| Degree/Cert Seeking Students 283 Students Completed 62 Students Did Not Complete | ICAN AMERICAN | | |

| 136 | | | |
|--|-------|---------|--|
| Students Completed 34 | | | |
| Students Did Not Complete 73 | | | |
| Students Withdrew 29 | | | |
| Race/ethnicity (IPEDS categori | | SLANDER | |
| Degree/Cert Seeking Students | | | |
| Students Completed 0 | | | |
| | | | |
| | | | |
| Students Did Not Complete 0 Students Withdrew 0 | | | |
| 0 Students Withdrew | ·ies) | | |
| O Students Withdrew O Race/ethnicity (IPEDS categori | ·ies) | | |

| Students Did Not Complete | |
|---|----|
| 2,057 | |
| Students Withdrew | |
| 472 | |
| | |
| Race/ethnicity (IPEDS categories) TWO OR MORE RACES | |
| Degree/Cert Seeking Students | |
| 74 | |
| Students Completed 14 | |
| | |
| Students Did Not Complete 51 | |
| | |
| Students Withdrew 9 | |
| | |
| Race/ethnicity (IPEDS categories) | |
| RACE/ETHNICITY UNKNOV | WN |
| Degree/Cert Seeking Students 160 | |
| 100 | |
| Students Completed 37 | |
| · | |
| | |



a) Complete the following table for the applicable reporting period

Gender (IPEDS categories)

WOMEN

Number of degree/certificate seeking students

Degree/Cert Seeking Students 2,950

Number of degree/certificate seeking students who completed a program at your institution

Students Completed 745

Number of degree/certificate seeking students who did not complete but were still enrolled at your institution (i.e., last enrollment record at the end of the reporting period is not a withdraw record)

Students Did Not Complete 1.783

Number of degree/certificate seeking students who did not complete and withdrew from your institution (i.e., no completion record and the last enrollment record at the end of the reporting period is a withdraw record)

Students Withdrew 422

Gender (IPEDS categories)

MEN

Number of degree/certificate seeking students

Degree/Cert Seeking Students

1.149

Number of degree/certificate seeking students who completed a program at your institution

Students Completed 250

Number of degree/certificate seeking students who did not complete but were still enrolled at your institution (i.e., last enrollment record at the end of the reporting period is not a withdraw record)

Students Did Not Complete 678

Number of degree/certificate seeking students who did not complete and withdrew from your institution (i.e., no completion record and the last enrollment record at the end of the reporting period is a withdraw record)

Students Withdrew 221

Age (IPEDS categories)

AGES 25 AND OLDER

Number of degree/certificate seeking students

Degree/Cert Seeking Students 1,359

Number of degree/certificate seeking students who completed a program at your institution

Students Completed 455

Number of degree/certificate seeking students who did not complete but were still enrolled at your institution (i.e., last enrollment record at the end of the reporting period is not a withdraw record)

Students Did Not Complete

Number of degree/certificate seeking students who did not complete and withdrew from your institution (i.e., no completion record and the last enrollment record at the end of the reporting period is a withdraw record)

Students Withdrew 236

Age (IPEDS categories)

AGES 24 AND YOUNGER

Number of degree/certificate seeking students

Degree/Cert Seeking Students 2,740

Number of degree/certificate seeking students who completed a program at your institution

Students Completed 540

Number of degree/certificate seeking students who did not complete but were still enrolled at your institution (i.e., last enrollment record at the end of the reporting period is not a withdraw record)

Students Did Not Complete 1,793

Number of degree/certificate seeking students who did not complete and withdrew from your institution (i.e., no completion record and the last enrollment record at the end of the reporting period is a withdraw record)

Students Withdrew 407

Age (IPEDS categories)

AGE NOT AVAILABLE IN ADMINISTRATIVE RECORDS (E.G., IPEDS, FAFSA,



local, or other funds—including instructional and non-instructional staff and contractors—and equals the sum of the number of full-time positions plus the full-time equivalent of the number of part-time positions).

Instructional Staff

An occupational category that is comprised of staff who are either: 1) Primarily Instruction or 2) Instruction combined with research and/or public service. The intent of the Instructional Staff category is to include all individuals whose primary occupation includes instruction at the institution.

Full-time equivalent (FTE) positions as of November 1, 2022

163.0

Non-Instructional Staff

Full-time equivalent (FTE) positions as of November 1, 2022

333.3

Accreditor Approval

- 12) Did your institution receive approval from your primary accreditor to offer distance education after the start of the national emergency?
- a) Did your institution receive temporary approval from your primary accreditor to offer distance education?
- b) Did your institution receive permanent approval from your primary accreditor to offer distance education?

Yes No

No

Yes



Website Policies | API Documentation | Glossary | About the Data | Grantee Help | Data Download ED.gov